Allianz Income and Growth - PM

Providing income and growth potential while helping to moderate downside risk

Fund highlights

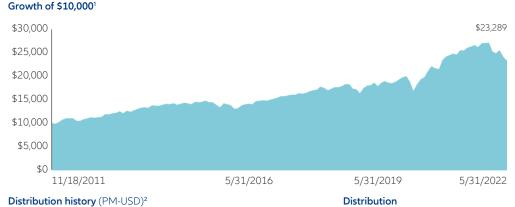
- Potential to provide a steady stream of income: The Fund's three distinct asset classes—high-yield bonds, convertibles and equities with covered-call options-help capture multiple sources of income and capital appreciation throughout varying market environments.
- Potentially less volatile than a pure stock investment: The Fund's three-sleeve structure targets the upside _ potential of equities while potentially cushioning against declines.
- Extensive credit research: The highly credentialed investment team employs bottom-up, company-specific analysis with extensive credit research to identify companies demonstrating improving fundamentals.

Average annual total returns

		Year-to-							Inception
		Date	1 Month	3 Month	1 Year	3 Year	5 Year	10 Year	(5/5/2014)
F	PM-USD	-14.27%	-2.79%	-6.52%	-8.13%	9.45%	7.83%	8.36%	8.36%

Top 10 sectors (%)

23.7%
16.6%
13.2%
12.8%
7.9%
7.3%
6.7%
3.4%
2.7%
2.6%



	2018	2019	2020	2021	2022	Most recent
January	\$6.600	\$6.600	\$6.000	\$6.000	\$6.000	PM-USD \$6.000
February	\$6.600	\$6.600	\$6.000	\$6.000	\$6.000	Statistic summary
March	\$6.600	\$6.600	\$6.000	\$6.000	\$6.000	
April	\$6.600	\$6.000	\$6.000	\$6.000	\$6.000	Weighted avg. yield- equity holdings
May	\$6.600	\$6.000	\$6.000	\$6.000	\$6.000	Average convertible
June	\$6.600	\$6.000	\$6.000	\$6.000	_	coupon
July	\$6.600	\$6.000	\$6.000	\$6.000		Average high yield
August	\$6.600	\$6.000	\$6.000	\$6.000	_	coupon
September	\$6.600	\$6.000	\$6.000	\$6.000	_	
October	\$6.600	\$6.000	\$6.000	\$6.000		
November	\$6.600	\$6.000	\$6.000	\$6.000	_	
December	\$6.600	\$6.000	\$6.000	\$6.000		

This is for guidance only and not indicative of future allocation.

Past performance is not a reliable indicator of future results.

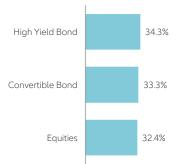
If the currency in which the past performance is displayed differs from the currency of the country in which the investor resides, then the investor should be aware that due to the exchange rate fluctuations the performance shown may be higher or lower if converted into the investor's local currency.

Investment Products: NOT FDIC INSURED | MAY LOSE VALUE | NOT BANK GUARANTEED

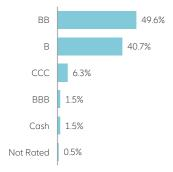
Allianz (**Global Investors**

Fund data Seeks long-term capital Objective appreciation and income Assets under \$40,413,561,403 management Dividend Monthly frequency Management Allianz Global Investors firm GmbH Portfolio Justin Kass, CFA Michael Yee management David Oberto

Asset allocation (%)



Rating allocation - high yield bonds (%)⁴



Top holdings (%)

Most recent Annualized³

8.71%

1.0%

1.8%

5.8%

MICROSOFT CORP	1.9%
APPLE INC	1.8%
ALPHABET INC-CL A	1.6%
TESLA INC	1.1%
BROADCOM INC A FIX 8.000% 30.09.2022	1.1%
AMAZON.COM INC	1.0%
DANAHER CORP B FIX 5.000% 15.04.2023	0.9%
SCHLUMBERGER LTD	0.7%
PALO ALTO NET CONV FIX 0.375% 01.06.2025	0.7%
UNITEDHEALTH GROUP INC	0.7%

This is no recommendation or solicitation to buy or sell any particular security. A security mentioned as example above will not necessarily be comprised in the portfolio by the time this document is disclosed or at any other subsequent date.

Fund details¹

	PM-USD	AT-USD	AM-USD	AMg2-USD	CM-USD	CMg2-USD	CT-USD	PT-USD	RM-USD	RMg2-USD	RT-USD
Inception date	05.05.2014	11.18.2011	10.16.2012	02.15.2017	11.17.2014	01.15.2020	06.20.2017	02.24.2017	10.01.2015	01.15.2020	10.01.2015
Dividend frequency	Monthly	Accumulating	Monthly	Monthly	Monthly	Monthly	Accumulating	Accumulating	Monthly	Monthly	Accumulating
Bloomberg ticker	ALLPMIU LX	ALLIGAT LX	ALLIGAM LX	ALIAMG2 LX	ALLIGCM LX	ALIGMG2 LX	ALIGRCT LX	ALIGRPT LX	ALIRMUS LX	ALLIGR2 LX	ALIRTUS LX
ISIN code	LU1056556225	LU0689472784	LU0820561818	LU1551013342	LU1129901515	LU2093595705	LU1627332817	LU1269171986	LU1255915826	LU2093597826	LU1255915586
All-in fee curr. (% p.c	a.) ⁵ 0.84	1.50	1.50	1.50	2.25	2.25	2.25	0.84	0.90	0.90	0.90
Unit NAV	826.45	21.73	8.53	11.32	7.45	10.02	13.49	1,486.13	10.42	10.35	17.32
Cumulative returns	(%)										
YTD	-14.27	-14.48	-14.49	-14.48	-14.71	-14.77	-14.78	-14.27	-14.28	-14.30	-14.30
1 Year	-8.13	-8.74	-8.79	-8.76	-9.40	-9.45	-9.46	-8.14	-8.16	-8.24	-8.17
3 Year	31.12	28.58	28.49	28.53	25.75	—	25.72	31.10	30.87	_	31.01
5 Year	45.81	41.10	41.11	41.17	35.99	_	_	45.81	45.42	_	45.42
10 Year	123.15	108.94	109.18					_			
Since inception	132.90	117.30	117.55	44.11	48.79	11.77	34.90	48.61	73.07	15.36	73.20
Calendar year returns (%)											
2021	12.42	11.64	11.66	11.63	10.79	10.87	10.85	12.42	12.33	12.34	12.40
2020	22.71	21.91	21.94	21.90	20.99		21.02	22.70	22.68	_	22.73
2019	20.38	19.60	19.49	19.65	18.78		18.71	20.37	20.23	_	20.28
2018	-4.26	-4.88	-4.89	-4.89	-5.68		-5.60	-4.26	-4.26	_	-4.32
2017	13.19	12.40	12.55		11.67		_		13.19	_	13.06

Opportunities⁶

- Attractive potential returns of equities with other equity securities(ie. covered call, short-call option), high-yield bonds and convertible bonds
- Equities with covered call strategies pair a long position with a shortcalloption on the same stock generate premium and provide upside potential. It may also reduce exposure to equity market volatility
- Investments specifically in the US capital market
- Currency gains possible against investor currency in unit classes not hedged
- Flexible investment policy permits better use of opportunities
- Broad diversification across numerous securities
- Potential additional returns from security analysis and active management

Risks⁶

- Equities and other equities securities (ie. covered call, short-call option), highyield bonds and convertible bonds may be subject to volatility and loss risks. The volatility of the fund unit price may be strongly increased
- Equity falls more than the respective call premium, resulting in the losses ofpremium cushions on equity holdings
- Underperformance of the US capital market possible
- Currency losses possible against investor currency in unit classes not hedged
- Flexible investment policy is no guarantee that losses will be excluded
- Limited participation in the potential of individual securities
- Success of single security analysis and active management not guaranteed
- Any distributions involving payment of distributions out of the Fund's capital may result in an immediate decrease in the Net Asset Value per Share and may reduce the capital available for the Fund for future investment and capital growth
- All performance data of Allianz Income and Growth AM USD prior to the launch date. 16/10/2012. refer to another share class of the same investment fund which launched on All performance data of Allianz Income and Growth - AM - USD prior to the launch date, 10/10/2012, refer to another share class of the same investment fund which launched on 18/11/2011. All performance data of Allianz Income and Growth - A - USD prior to the launch date, 0/1/10/2013, refer to another share class of the same investment fund which launched on 18/11/2011. All performance data of Allianz Income and Growth - A - USD prior to the launch date, 0/5/2014, refer to another share class of the same investment fund which launched on 18/11/2011. All performance data of Allianz Income and Growth - A - USD prior to the launch date, 0/5/2014, refer to another share class of the same investment fund which launched on 18/11/2011. This does not imply that Allianz Income and Growth - A, AM, or PM - USD will experience a similar performance in the future. All share classes/investment funds mentioned above are based on the same investment objectives and strategies as well as risk profiles and fee structures. Past performance is not a reliable
- Dividend payments are applicable for Class PM Dis (monthly distribution) and for reference only. Yields are not guaranteed, dividend may be paid out from capital. Positive distribution yield does not imply positive return.
- Annualized Dividend Yield = [(1 + Dividend Per Share / Ex-Dividend Date NAV) 12-1] X 100. The annualized dividend yield is calculated based on the latest dividend distribution with dividend reinvested, and may be higher or lower than the actual annual dividend yield. Positive distribution yield does not imply positive return. Dividend is not guaranteed.
- Credit ratings apply to the credit worthiness of the issuers of the underlying securities and not to the Fund or its shares. Ratings are subject to change. Credit Quality reflects the higher of the ratings of Standard & amp; Poor's Corporation and Moody's Investors Service, Inc. Only one rating will be utilized if only one is available. Ratings are then adjusted to the Standard & Poor's rating tiers shown. Ratings are measured using a scale that ranges from AAA (highest) to NR (not rated). Not rated securities do not necessarily indicate low quality. Ratings are relative, subjective and not absolute standards of quality, and represent the opinions of the independent Nationally Recognized Statistical Rating Organizations (NRSRO). The security's credit rating does not eliminate risk. The Fund is not rated by an independent rating agency. 4
- If the acquisition of Fund units is subject to a sales charge, up to 100% of such sales charge may be collected by the distributor; the exact amount shall be mentioned by the distributor as part of the investment advisory process. This also applies to any payment by the Management Company of an ongoing distribution fee from the all-in fee to the distributor. The all-in fee includes the expenses previously called management, administration and distribution fees.
- The investment opportunities described herein are for reference only but not guaranteed and are not indicative of future performance. The risks described herein are not meant to be exhaustive, please refer to the offering documents for details of risk factors.

be exhaustive, please refer to the offering documents for details of risk factors.

Important information
Intersting involves risk. The value of an investment and the income from it may fall as well as rise and investors might not get back the full amount invested. Funds mentions are subrunds or fallianz Global Investors. Fund SICAV. an openended investment company with variable share capital organised under the laws of Luxembourg. The value of the units/shares
which belong to the Unit/Share Closses of the Sub-Fund that are not depoinded in the base currency may be subject to a strongly increased volatility. The volatility of the cuntry,
in which the investor resides, then the investor should be aware that due to the exchange rate fluctuations the past performance is aligibaved differs from the currency in the investor or securities described herein do not take into the specific investment objectives, financial
situation, knowledge, experience or specific needs of any particular person and are not guaranteed. The views and opinions expressed herein, which are subject to han object or companies at the time of publication. The data used is derived from various squrces, and assumed to be correct and reliable, indicating person and are not guaranteed. The views and opinions expressed herein, which are subject to han ot been
independently verified; its accuracy or completeness is not guaranteed and no liability is assumed for any direct or consequential leads. How wellanz Global persoin for any also contact the
a management company also the loss. (Finders, and also person, and expended investors for a device the eaders in information
a marketing information agent Allianz Investore motions of the issuer companies at the time of publication. The data used is derived from various squrces, and assumed to be correct and reliable, built investore flow also enstrue the address indicated below or which are subject to hand be address indicated below or which the pagalitory is used and in a cacuracy or completeness is not g reign exchange fluctuations jurce: All fund data quoted are Allianz Global Investors/IDS GmbH, as of 5/31/2022, unless stated otherwise.

Offshore fund factsheet | As of 5/31/2022 | Allianz Income and Growth - PM

This information is provided for information purposes only and is neither an offer to sell nor a solicitation of an offer to buy interest/share in any sub-fund of Allianz Global Investors Fund SICAV, an open-ended investment company with variable share capital organized under the laws of Luxembourg (Allianz Fund). An offer is made only by the current Offering Documents, available upon request to qualified investors outside of the United States. Only qualified investors may invest in the privately offered investment vehicles. Allianz Funds are not offered for sale in the United States of America, its territories or possessions nor to any U.S. persons (as defined in the Offering documents), including residents of the United States of America and companies established under the laws of the United States of America. The information contained herein does not take into account investment objectives, financial situation or needs of any particular investor. It is for your use only and is not intended for public distribution.

Argentina:

The distribution of this material and the offering of Shares may be restricted in certain jurisdictions. The above information is for general guidance only, and it is the responsibility of any person of persons in possession of this material and wishing to make application for Shares to inform themselves of, and to observe, all applicable laws and regulations of any relevant jurisdiction. Prospective applicants for Shares should inform themselves as to legal requirements also applying and any applicable exchange control regulations and applicable taxes in the countries of their respective citizenship, residence or domicile. This material does not constitute an offer or solicitation to any person on any jurisdiction in which such offer or solicitation is not authorized or to any person to whom it would be unlawful to make such offer or solicitation.

Brazil:

The fund may not be offered or sold to the public in Brazil. Accordingly, the fund has not been nor will be registered with the Brazilian Securities Commission -CVM nor has it been submitted to the foregoing agency for approval. Documents relating to the fund, as well as the information contained therein, may not be supplied to the public in Brazil, as the offering of the fund is not a public offering of securities in Brazil, nor used in connection with any offer for subscription or sale of securities to the public in Brazil.

Chile:

This private offer commences upon receipt of the fund's offering memorandum/prospectus and it avails itself of the General Regulation No. 336 of the Superintendence of Securities and Insurances, currently the Financial Markets Commission.

This offer relates to securities not registered with the Securities Registry or the Registry of Foreign Securities of the Financial Markets Commission, and therefore such securities are not subject to oversight by the latter; Being unregistered securities, there is no obligation on the issuer to provide public information in Chile regarding such securities; and These securities may not be subject to a public offer until they are registered in the corresponding Securities Registry.

Colombia:

This material does not constitute a public offer in the Republic of Colombia. The offer of the Allianz Fund is addressed to less than one hundred specifically identified investors. The Allianz Fund may not be promoted or marketed in Colombia or to Colombian residents, unless such promotion and marketing is made in compliance with Decree 2555 of 2010 and other applicable rules and regulations related to the promotion of foreign funds in Colombia.

The distribution of this material and the offering of the shares may be restricted in certain jurisdictions. The information contained in this material is for general guidance only, and it is the responsibility of any person or persons in possession of this material and wishing to make application for shares to inform themselves of, and to observe, all applicable laws and regulations of any relevant jurisdiction. Prospective applicants for shares should inform themselves of any applicable laws in the countries of their respective citizenship, residence or domicile.

Panama:

The distribution of this material and the offering of Shares may be restricted in certain jurisdictions. The above information is for general guidance only, and it is the responsibility of any person or persons in possession of this material and wishing to make application for Shares to inform themselves of, and to observe, all applicable laws and regulations of any relevant jurisdiction. Prospective applicants for Shares should inform themselves as to legal requirements also applying and any applicable exchange control regulations and applicable taxes in the countries of their respective citizenship, residence or domicile. This material does not constitute an offer or solicitation to any person in any jurisdiction in which such offer or solicitation is not authorised or to any person to whom it would be unlawful to make such offer or solicitation.

Peru:

The shares have not been registered before the Superintendencia del Mercado de Valores (SMV) and are being placed by means of a private offer. SMV has not reviewed the information provided to the investor. This material is only for the exclusive use of institutional investors in Peru and is not for public distribution.

Uruguay:

The sale of the Allianz Fund shares qualifies as a private placement pursuant to section 2 of Uruguayan law 18,627. The shares must not be offered or sold to the public in Uruguay, except in circumstances which do not constitute a public offering or distribution under Uruguayan laws and regulations. The shares are not and will not be registered with the Financial Services Superintendency of the Central Bank of Uruguay. The shares correspond to investment funds that are not investment funds regulated by Uruguayan law 16,774 dated September 27, 1996, as amended.

AllianzGI provides services only to qualified institutions and investors. The material contains the current opinions of the manager, which are subject to change without notice. Statements concerning financial market trends are based on current market conditions, which will fluctuate. References to specific securities and issuers are for illustrative purposes only and are not intended to be, and should not be interpreted as, recommendations to purchase or sell such securities. Forecasts and estimates have certain inherent limitations, and are not intended to be relied upon as advice or interpreted as a recommendation.

AllianzGI provides services only to qualified institutions and investors. Allianz Funds are distributed in Latin America and the Caribbean by Allianz Global Investors GmbH and certain of its non-U.S. sub-agents. Shares of the Allianz Funds may not be offered or sold in, or to citizens or residents of, any country, state or jurisdiction where it would be unlawful to offer, to solicit an offer for, or to sell such shares. Allianz Global Investors Distributors LLC serves as a U.S.-based subagent of Allianz Global Investors GmbH. Allianz Global Investors Distributors LLC is registered as a broker-dealer with the U.S. Securities and Exchange Commission.

This information may only be distributed by authorized broker-dealers, intermediaries and other entities in compliance with applicable laws and rules in each jurisdiction in which it is distributed. This information is provided for informational purposes only and should not be construed as financial advice or investment recommendation, a solicitation or offer to buy or sell any securities or related financial instruments (collectively "financial instruments") by AllianzGI or any other party to citizens or residents of, any country, state or jurisdiction where it would be unlawful to offer, to solicit an offer for, or to sell such financial instruments to such citizens or residents in such country, state or jurisdiction. AllianzGI is not affiliated with and assumes no responsibility for the use of this material by a party other than AllianzGI or its affiliates.